

Structure Details

Every structure has the following parameters:

Name <i>(required)</i>	Name is used to identify the structure in the drop-downs like the <i>Structure</i> menu in the top navigation bar.
Description	Used to describe the meaning of the structure to the users.
Owner	The owner of the structure. Only JIRA administrators can change the owner.
Permissions	Define who can view, edit or configure the structure. See Structure Permissions for details.
Require Edit Issue Permission flag	When <i>Require Edit Issue permission on parent issue to rearrange sub-issues</i> flag is set, additional permission constraints are applied to figure out what changes the user is allowed to make. See Structure Permissions for details.

Edit Structure


Help!

Name *

Mars Colonization

Description

Mars colonization plan.

Owner 


User: eugene

Permissions


User permission level is calculated by applying rules from this list, from top to bottom. The last matching rule takes precedence. Structure owner and JIRA administrators always have Control permissions.

1. By default, permission level is **None**


Add Rule


Set Permission Level 

to

None 

for

Anyone 

 Add

Options

☒ Require Edit Issue permission on parent issue to rearrange sub-issues

Update

Cancel

You can specify structure details when [Creating New Structures](#) and when [Editing Structure Details](#).