Structure on the Issue Navigator Page

Viewing Structure Details of a Selected Issue

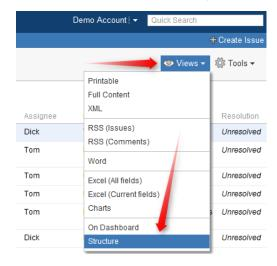
Starting with JIRA 6, search results on the Issue Navigator page can display the details of a selected issue. The details panel works in the same way as the separate issue details page.

See Structure on the Issue Page for more information on how Structure works there.

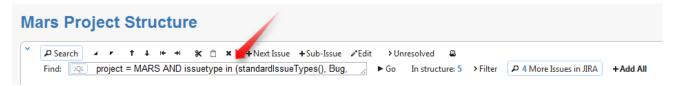
Opening Search Results on the Structure Board

When you use JIRA search to find specific issues, you can open search results on the Structure Board using Structure's integration with the Issue Navigator page.

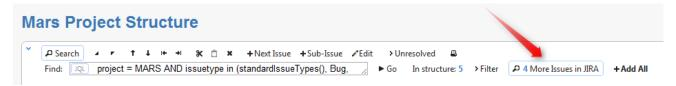
To do that, select Views | Structure menu (on JIRA 6 and later - Export | Structure), and that will get you to the Structure Board with the current structure, and with search mode automatically turned on, and the query used on the search page posted as the search term into the structure's search field.



The result is that you see the current structure, with issues from the search result highlighted (or if you have **Filter** turned on, the other issues are filtered out).



If some of the issues from the search result are not in the structure, you can see them if you turn on More Issues button.





When you open search results on the Structure Board, the view automatically changes to display the same columns as in the Issue Navigator. Turn off **Columns** button to get back to the usual view. Mode details: Using Issue Navigator Columns