

Using Structure Gadget in Confluence

You can embed [Structure Gadget](#) in a Confluence page and view or edit structure in Confluence.

i Before you can use Structure Gadget on a Confluence page, your Confluence administrator must [add Structure Gadget to Confluence Configuration](#). If you try to insert a macro and don't see *Structure* in the list, most likely the gadget is not configured.


! The displayed Structure gadget is not suitable for printing. Support for printable Structure gadget is coming next. So far, please use [Printable Page](#) to print a structure separately.

How to Add Structure Gadget

1. When editing a page, click Insert/Edit Macro, and select **Structure**. Macro configuration dialog appears.

The screenshot shows the 'Insert Structure Macro' dialog box. It has a 'Preview' section on the left and a configuration section on the right. Red arrows and numbers indicate the steps: 1. 'Login using OAuth' points to the 'Login & approve' button in the preview. 2. 'Configure gadget and click Save' points to the 'Save' button at the bottom. 3. 'Configure appearance and click Insert when done.' points to the 'Insert' button at the bottom right. A message 'Anonymous Not Allowed By JIRA' points to a 'Sorry, Structure plugin is not available.' message. The configuration section includes fields for 'Width' (set to 450), 'Border' (checked), and 'author' (set to ALM Works). A 'Refresh' button is at the top right of the preview area.





2. If **Login & approve** button is shown, you need to log in into JIRA first.
3. If **Structure plugin not available** message appears, then you currently don't have any visible structures. Probably you need to login.
4. **Configure gadget** - select the structure to be displayed and other parameters, then click **Save**.
5. Configure gadget appearance, for example, set **width** to **100%** and **border** to **not selected**.
6. Click **Insert** and you're done!



Galactic Empire

1 Added by [admin](#), last edited by [admin](#) on Aug 29, 2011 ([view change](#))

Battle Station Upgrade


Key	Summary	Progress	TP
MARS-89	▼ Battle Station Upgrade - In order to conquer this Galaxy we need to	<div><div></div></div>	
MARS-90	▼ Iteration 1	<div><div></div></div>	
✓ MARS-91	Need Better Catering - We're so tired of the chicken clones!	<div><div></div></div>	
MARS-92	Protect Exhaust Pipes - Theoretically, someone could launch	<div><div></div></div>	

Showing 8 issues

Galactic empires are a common trope used in science fiction and science fantasy, particularly in space opera. Many authors have either used a galaxy-spanning empire as background, or written about the growth or decline of such an empire. The capital of a galactic empire is frequently a core world or home world.

The best known to the general public today is probably the empire from Star Wars, which was formed in turn from the Galactic Republic.

From http://en.wikipedia.org/wiki/Galactic_empire



Item #	10188
Ages:	14+
Pieces	3803