





Count Leaves Column

The Count Leaves column allows you to quickly see how many sub-items of an issue are at the last level of the hierarchy (they have no sub-items of their own). This is particularly useful when you have organized issues using [Group generators](#) or [folders](#) and you need a count of just the issues themselves.

Bottom-Up Automation					
Summary		Count	Sub-Items	Count	Leaves
▼  HP Sprint 4		13		9	
▼  Albert		1		1	
 Additional Story 2					
▼  Anna M.		2		2	
 Additional Story 3					
 Additional Story 4					

Notice in the example above that HP Sprint 4 has 13 sub-items, but only 9 leaves. The Count Leaves column allows you to omit group items (in this case, the Assignee groups) and look just at the number of issues in the last level of the structure's hierarchy.

See also: [Count Sub-Items Column](#)

 You can toggle between Count Sub-Items and Count Leaves. Open the column configuration, click the settings icon and check/uncheck **Leaves Only**.

Name: Count Leaves

Type: Attribute

Attribute: Count Sub-Items

☒ Leaves Only

[Remove column](#)